ADEX MFO-A12P, A12R

Individual Connector Type Manifold Bar Type


MFS□-A12P

ports 2 & 4 on the side

MFX□-A12P

common external pilot, ports 2 & 4 on the side

MFU□-A12R



Manifold Specifications

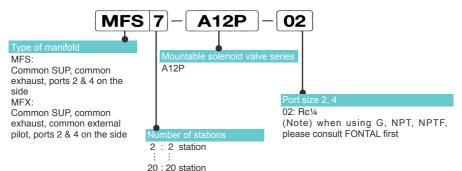
		1		
Type of manifold		For A12P Series		For A12R Series
		MFS□-A12P	MFX□-A12P	MFU□-A12R
		Common SUP, common exhaust, pilot valve cap- tured exhaust, ports 2 & 4 on the side	Common SUP, common exhaust, common external pilot, pilot valve captured exhaust, ports 2 & 4 on the side	Common SUP, common exhaust, pilot valve captured exhaust, ports 2 & 4 on the valve body
Port size	Ports 1, 3, 5	Rc¼	Rc¼	Rc¼
	Ports 2, 4	Rc¼	Rc¼	Rc⅓
	Port Y	_	M5	_
	Port X	_	M5	_
Number of stations		2~20		
Installation		Direct mount		
Mountable solenoid valve		A12PS25 A12PD25 A12PD35 A12PE35 A12PO35	A12PS25X A12PD25X A12PD35X A12PE35X A12PO35X	A12RS25 A12RD25 A12RD35 A12RE35 A12RO35
Blank plate		A12P-BP		A12R-BP



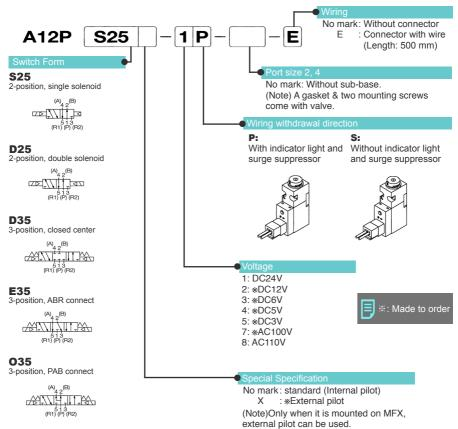
Tagging method
Specify the type and number of manifolds and solenoid valves, as well as number of blank plate if needed.

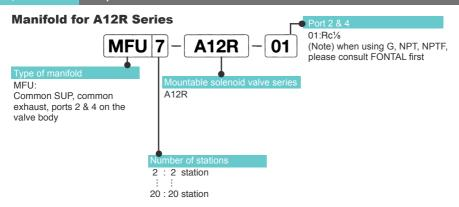


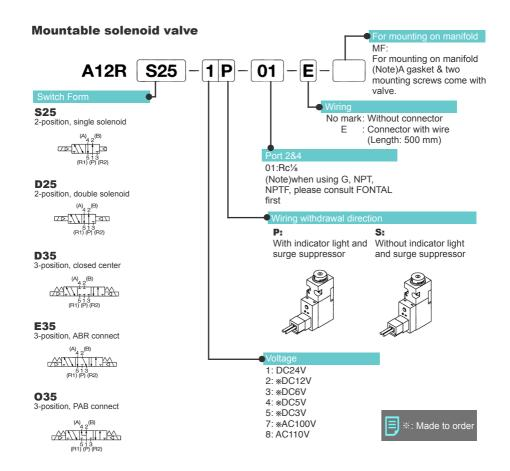
Manifold for A12P Series



Mountable solenoid valve

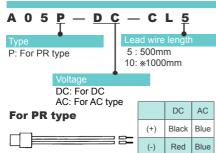






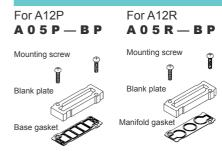


Connector with lead wire



(For common use with PR type of A05, A12, and A20)

Blank plate

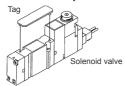


(For common use with A12G)

(For common use with A12F)

Tag for solenoid valve

A 0 5 P — N (Pack of 10)

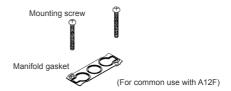


(For common use with sub-base mounting type of A05, A12, and A20)

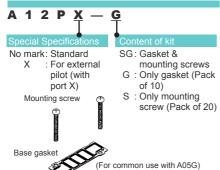
Base gasket



SG: Gasket & mounting screws
G: Only gasket (Pack of 10)
S: Only mounting screw (Pack of

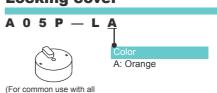


Base gasket



Locking cover

A05, A12, and A20)





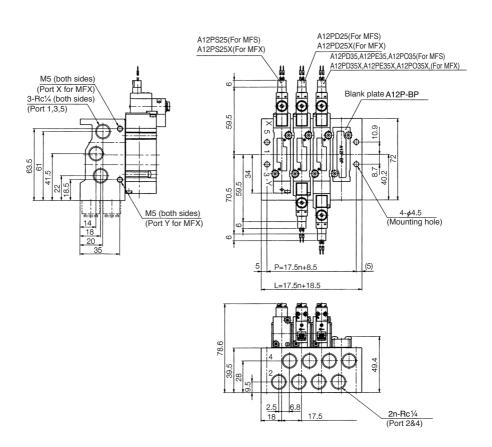


MFS□-A12P-02, MFX□-A12P-02

(Unit: mm)

Manual locking cover





MFU□-A12R-01

(Unit: mm)

Manual locking cover



